

Effects of salicylic acid, jasmonic acid and calcium chloride treatments on reduction of chilling injury in pomegranate fruit

Mirdehghan S.H., Ghotbi F., Dashti H.

in

Melgarejo P. (ed.), Valero D. (ed.). Il International Symposium on the Pomegranate

Zaragoza : CIHEAM / Universidad Miguel Hernández Options Méditerranéennes : Série A. Séminaires Méditerranéens; n. 103

2012 pages 209-215

Article available on line / Article disponible en ligne à l'adresse :

http://om.ciheam.org/article.php?IDPDF=6948

To cite this article / Pour citer cet article

Mirdehghan S.H., Ghotbi F., Dashti H. **Effects of salicylic acid, jasmonic acid and calcium chloride treatments on reduction of chilling injury in pomegranate fruit.** In : Melgarejo P. (ed.), Valero D. (ed.). *II International Symposium on the Pomegranate.* Zaragoza : CIHEAM / Universidad Miguel Hernández, 2012. p. 209-215 (Options Méditerranéennes : Série A. Séminaires Méditerranéens; n. 103)



http://www.ciheam.org/ http://om.ciheam.org/



Effects of salicylic acid, jasmonic acid and calcium chloride treatments on reduction of chilling injury in pomegranate fruit

S.H. Mirdehghan*, F. Ghotbi* and H. Dashti**

*Dept. Horticultural Sciences, College of Agriculture, Vali-e-Asr University of Rafsanjan (Iran) **Dept. Agronomy and Plant Breeding, College of Agriculture, Vali-e-Asr University of Rafsanjan (Iran)

Abstract. The aim of this experiment was to investigate the effects of salicylic acid, jasmonic acid and calcium chloride on reduction of chilling injury in pomegranate fruits cvs. 'Malas Yazdi' and 'Malas Ashkezar'. Salicylic acid (1 and 2 mM from source of acetyl salicylic acid), jasmonic acid (0.3 and 0.4 mM from source of n-propyl dihydrojasmonate), calcium (1 and 2 % from source of calcium chloride) and control (distilled water) were used as treatment. After the treatments fruits were stored in cold storage at 1.5 °C±0.5 and 85±5% relative humidity for 2 months. The results revealed that treatments with salicylic acid (SA), jasmonic acid (JA) and calcium chloride (CaCl₂) significantly reduced the percentage of chilling injury of pomegranate fruits. The lowest chilling injury was observed in 0.4 mM of JA-treated fruits and the highest one was for untreated fruits. Treatments of fruits with 0.3 mM JA and 2 mM SA increased the electrolyte leakage of fruits but it was not significantly affected by other treatments. It was also showed that treatments of fruits with SA, JA and CaCl₂ had no significant effect on pH, ripening index, but the total soluble solids of fruits was increased. The results evidenced that pomegranate fruits treated with 2 mM SA had the lowest ascorbic acid, but it was not significant difference between other treatments and untreated fruits. In conclusion, cultivar of 'Malas Ashkezar' exhibited higher tolerance to cold storage compared to 'Malas Yazdi', therefore cultivar of 'Malas Ashkezar' recommended to keep in cold storage for long time.

Keywords. Arils – Phenolic compounds – Antioxidants – Browning.

I – Introduction

Pomegranate (*Punica granatum* L.) belonging to the family punicaceae is one of the favorite table fruits of tropical and subtropical regions. The edible part of the fruit is called arils, which contain around 80% juice and 20% seed. The fresh juice contains 85.4% moisture and considerable amounts of total soluble solids, total sugars, reducing sugars, anthocyanins, phenolics, ascorbic acid and proteins (El-Nemr *et al.*, 1990) and has also been reported to be a rich source of antioxidants (Gil *et al.*, 2000; Kulkarni *et al.*, 2004).

To reduce the occurrence of chilling injury (CI) in pomegranate several techniques have been applied, including intermittent warming (Artes *et al.*, 2000; Mirdehghan *et al.*, 2007b), polyamine (Mirdehghan *et al.*, 2007a), salicylic acid (Sayyari *et al.*, 2009).

Salicylic acid (SA) is known for its induction of plant defense against biotic and abiotic stress and is reported to increase chilling tolerance in peach fruit (Wang *et al.*, 2006), tomato fruit (Ding *et al.*, 2002) and sweet peppers (Fung *et al.*, 2004. Exogenous SA treatment may also induce the expression of pathogenesis-related (PR) protein (Malamy *et al.*, 1990) and establish systemic acquired resistance (SAR) (Gaffney *et al.*, 1993).

In recent research, methyl jasmonate (MeJA) has been applied to reduce the development of chilling injury symptoms in a number of horticultural crops, including Zucchini squash (Wang and Buta, 1994), mango (Gonzalez-Aguilar *et al.*, 2000), avocado, grapefruit and peppers (Meir *et al.*, 1996). Reduction in chilling injury by MeJA might be due to enhanced antioxidant enzyme activity and a higher unsaturated/saturated fatty acid ratio (Cao *et al.*, 2009).

The postharvest application of calcium to some horticultural commodities has been demonstrated to reduce the incidence of chilling-induced disorders. Application of calcium significantly reduces the severity of chilling injury in avocados (Chaplin and Scott, 1980), peaches (Wade, 1981) and tomatoes (Moline and Teasdale, 1981). Lester and Grusak (1999) have shown that calcium application in plums was effective in terms of membrane functionality and integrity maintenance, with lower losses of phospholipids and proteins and reduced ion leakage. The aim of this study was to determine the effects of SA, JA and CaCl₂ on reducing CI in pomegranates stored at $1.5\pm 0.5^{\circ}$ C followed 3 days at 20° C.

II – Material and methods

1. Plant material and treatment

Pomegranate fruits cvs. 'Malas Yazdi' and 'Malas Ashkezar' at ripe stage were harvested on October 14, 2008 from the Agricultural Research Center of Yazd province. Fruits were immediately transported to the laboratory. Pomegranates were sorted based on size and the absence of physical injuries or sunburn, then were randomly divided into 7 lots of 128 fruits for the following treatments: lot 1 and 2 were immersed into solution of 1 mM and 2 mM ASA, pH 3.5 for 5 min. lot 3 and 4 were immersed into the solution of 0.3 mM and 0.4 mM PDJ at 25°C for 15 min. lot 5 and lot 6 were dipped in 1% and 2% CaCl₂ solution containing tween-20 (2ml I⁻¹) for 5 min. The last lot of fruits was dipped for 5 min in distilled water, which served as the control. After immersion, the fruits were air-dried and then stored at 1.5± 0.5°C and 85± 5% relative humidity (RH) for 63 days. Fruit samples were taken after immersion (0) and at 21-day intervals during storage and further stored at 20°C for 3 days.

2. Chilling injury and electrolyte leakage

CI index was evaluated according to external skin browning, as follows: 0 (no symptom); 1 (20% of the browning lesion); 2 (40% of the browning lesion); 3 (60% of the browning lesion); 4 (80% of the browning lesion); 5 (100% of the browning lesion). The severity of CI was calculated by the following formula: CI= Total No × 100/ 5 × N. of fruits

The rate of electrolyte leakage was determined as described by McCollum and McDonald (1991). For each husk, six discs (10 mm) of peel tissue were cut with a cork borer. Conductivity after incubation in 25 ml of 0.4 M Manitol was measured with a conductivity meter after 4h of incubation under constant shaking. After reading was taken, the vials were autoclaved at 121°C for 20 min, held overnight and conductivity was measured again for total electrolytes. The rate of electrolyte leakage was expressed as a percentage of total: (initial/total) × 100.

3. Total soluble solids, titratable acidity and ascorbic acid

Total soluble solids concentrations (TSS) were measured with refractometer and expressed as ^oBrix. Titratable acidity (TA) was assayed by titration with 0.2 N NaoH to pH 8.2 and expressed as gram of citric acid equivalent per 100 g⁻¹ fresh weight. Ascorbic acid content was determined by titration with lodine and expressed as $(mg^{-1} 100g of fresh fruits)$.

4. Antioxidant activity and total phenolic compounds

The arils of each replicate were combined and frozen in liquid N₂, were milled to obtain homogeneous samples, and were stored at -20°C until analysis. For each sample, 5 g of arils was homogenized in 10 ml of 50 mM phosphate buffer pH 7.8 and then centrifuged at 4800 rpm for 15 min at 4°C. The supernatant was used for total antioxidant activity and total phenolic compounds quantification in duplicate, as previously described (Serrano *et al.*, 2005). For TAA, L-ascorbic acid was used for calibration curve, and the results were expressed as mg ascorbic

acid equivalent 100 g⁻¹ fw (fresh weight). The total phenolic compounds were quantified using the Folin-Ciocalteu reagent and results were expressed as mg gallic acid equivalent 100 g⁻¹ fw.

5. Statistical analysis

The experimental design was factorial complete randomized design (CRR) with four replicates. Data for the analytical determinations were subjected to analysis of variance (ANOVA). Mean comparisons were performed by Duncan's Multiple Rang Test. Differences at p< 0.05 were considered as significant. All analyses were performed with MSTATC.

III – Results and discussion

1. Chilling injury symptoms and electrolyte leakage

In pomegranate fruits CI, manifested as skin browning, increased during storage but was affected by treatment. The highest chilling injury was observed for control fruit at 63 days, and the lowest one was for 0.4 mM JA and 1 mM SA at 21 days (Fig. 1). These results were agreement with Ding *et al.* (2001) who reported that MeSA and MeJA treatments reduced chilling injury in tomato fruit. The effect of MeSA and MeJA on alleviating chilling injury cold storage may be attributed to its ability to induce the accumulation of heat shock protein (HSP) (Ding *et al.*, 2001) and antioxidant systems (Wang *et al.*, 2006; Evans *et al.*, 1991).

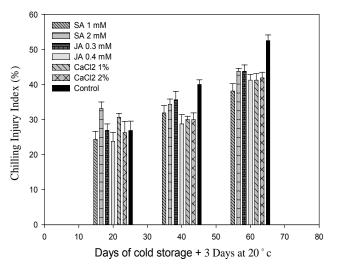


Fig.1. Chilling injury index of control and treated pomegranates after several periods of cold storage +3 days at 20°C (shelf-life). Data are means +S.E.

With respect to electrolyte leakage (EL), there were no significant differences between treated fruits and control, whereas EL in fruits treated with 0.3 mM JA and 2 mM SA was higher than that of control (Fig. 2). Results in Fig. 2. Were showed that EL gradual increase within 42 days, followed by a decrease from 42 to 63 days. contrary to our findings Meng *et al.* (2009) who had observed that MeJA treatment in peach fruit could reduce cell membrane electrolyte leakage by

maintaining membrane integrity. Also Sayyari *et al.* (2009) have reported that SA treatment were effective in reducing electrolyte leakage in pomegranate.

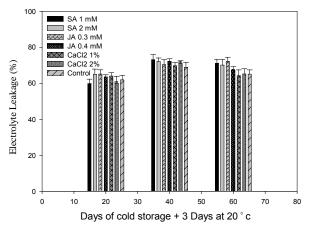


Fig. 2. Electrolyte leakage of control and treated pomegranates after several periods of cold storage +3 days at 20 °C (shelf-life). Data are means +S.E.

2. Total soluble solids, total acidity and ascorbic acid

The influence of all treatment on total soluble solids (TAA) is shown in Table 1. SA applied at 1 mM had significantly higher TSS than non-treated fruits. These results are in line with Serivastava and Dowidy (2000) who reported that treatment with SA increased TSS in banana fruits.

Table 1.	Changes in total soluble solids (TSS, ^o Brix), total acidity (TA, g 100 ml ⁻¹), ascorbic acid (AA,
	mg 100 ml ⁻¹) and total phenolic compounds (mg eq. gallic acid 100 g ⁻¹) in control and
	treated pomegranate during storage

	TSS	ТА	AA	Total phenolic compounds
SA 1 mM	13.27 a	0.88 a	15.62 ab	65.69 a
SA 2 mM	13.00 ab	0.90 a	14.01 b	62.79 a
JA 0.3 mM	12.92 ab	0.89 a	15.68 ab	59.44 a
JA 0.4 mM	12.83 ab	0.90 a	15.75 ab	63.13 a
CaCl ₂ 1%	13.09 ab	0.92 a	15.75 ab	62.78 a
CaCl ₂ 2%	13.13 ab	0.89 a	16.48 a	62.62 a
Control	12.75 b	0.90 a	15.57 ab	62.71 a

For each parameter, similar letter within rows are not significantly at p< 0.05 level.

The results showed that total acidity (TA) were not influenced by any treatments (Table 1). Similar observation has been reported by Ding *et al.* (2007) and Biten Court De Souza *et al.* (1999) who had described that TA were not affected by SA or MeJA or CaCl₂, respectively. Results evidenced that pomegranate fruits treated with 2 mM SA had the lowest ascorbic acid (AA), but it was not significant difference between other treatments and untreated fruits (Table

1). Our results are consistent with the finding of González-Aguilar *et al.* (2004) who reported that ascorbic acid was not affected by the MJ treatment.

3. Total phenolic compounds and total antioxidant activity

Total phenolic compounds were not influenced by all treatments (Table 1). These results are agreement with González-Aguilar *et al.* (2004) who had described that Total phenolics were not affected by the MJ treatment. While, Rudell *et al.* (2002) reported that treatments of MJ in apple Fuji induced the accumulation of chlorogenic acid. The explanation for this behavior can be due the fact that we measured changes in total phenols. According to previous reports punicalagin has been described as the major compound in pomegranate arils contributing to total antioxidant activity (TAA) (Kulkarni *et al.*, 2004). Therefore, further research is necessary to assay amount of punicalagin separately.

Total antioxidant activity (TAA) increased at the midpoint of cold storage, then gradually decreased (Fig. 3). The results revealed that treatments with 1, 2 mM SA and 0.3 mM JA decreased TAA, but it was not significantly affected by other treatments. Contrary to our findings Huang *et al.* (2008) reported that application of SA could increase antioxidant enzyme activity and thus delay membrane lipid peroxidation. Therefore, they suggested that pretreatment with SA in combination with low temperature may be a useful strategy for prolonging orange postharvest life and maintaining nutritional conditions during storage. In pomegranate cultivars, anthocyanin, ascorbic acid and phenolics are responsible for the TAA, alone or in combination (Kulkarni *et al.*, 2004). In our experiment the content of total phenolics did not change during storage, and the amount of ascorbic acid reduced throughout storage period. While, TAA increased with prolonging storage time that may be due to increased of anthocyanin or punicalagin as the major phenolic compound that contributes to TAA.

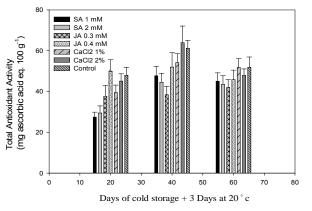


Fig. 3. Total antioxidant activity in arils during cold storage +3 days at 20°C (SL) of control and treated pomegranates.

Based on the data it was concluded that treatment with 0.4 mM JA was the most effective for reducing CI. The reduction in chilling injury by JA may be due to enhanced antioxidant enzyme activity (Cao *et al.*, 2009). However, further research is necessary to carry out with different postharvest applications (pressure-infiltration and vaccum infiltration) and concentrations for reducing CI in pomegranate fruits and maintaining antioxidant activity and nutritional conditions during storage.

In conclusion, cultivar of 'Malas Ashkezar' had higher total soluble solids, total acidity, ascorbic acid, phenolic compounds and total antioxidant activity than that of 'Malas Yazdi'. Moreover, cultivar of 'Malas Ashkezar' exhibited higher tolerance to cold storage compared to Malas Yazdi', therefore cultivar Malas Ashkezar is recommended to keep in cold storage for long time.

References

- Artés F., Tudela J.A. and Villaescusa R., 2000. Thermal postharvest treatments for improving pomegranate quality and shelf life. In: *Postharvest Biol. Technol.*, 18, p. 245-251.
- Bitencourt De Souza A.L., Quintao Scalon S.D.P., Chitarra M.I.F. and Chitarra A.B., 1999. Postharvest application of CaCl₂ in strawberry fruits (*Fragaria ananassa* Dutch cv. Sequoia): Evaluation of fruit quality and postharvest life. In: *Cienc. e agrotec. Lavras*, 23, p. 841-848.
- Cao S., Zheng Y., Wang K., Jin P. and Rui H., 2009. Methyl jasmonate reduce chilling injury and enhances antioxidant enzyme activity in postharvest loguat fruit. In: *Food Chem.*, 115, p. 1458-1463.
- Chaplin G.R. and Scott K.J., 1980. Association of calcium in chilling injury susceptibility of stored avocados. In: *HortScience*, 15, p. 514-515.
- Ding C.K., Wang C.Y., Gross K.C. and Smith D.L., 2001. Reduction of chilling injury and transcript accumulation of heat shock protein genes in tomatoes by methyl jasmonate and methyl salicylate. In: *Plant Sci.*, 161, p. 1153-1159.
- Ding C.K., Wang C.Y., Gross K.C. and Smith D.L., 2002. Jasmonate and salicylate induce the expression of pathogenesis-related-protein genes and increase resistance to chilling injury in tomato fruit. In: *Planta*, 214, p. 895-901.
- Ding Z.S., Tian S.P., Zheng X.L., Zhou Z.W. and Xu Y., 2007. Responses of reactive oxygen metabolism and quality in mango fruit to exogenous oxalic acid or salicylic acid under chilling temperature stress. In: *Physiol. Plant.*, 130, p. 112-121.
- El-Nemr S.E., Ismail I.A. and Ragab M., 1990. Chemical composition of juice and seeds of pomegranate fruit. In: *Die Nahrung.*, 34, p. 601-606.
- Evans R., Diplock C.A. and Symons A.T., 1991. Mechanisms of radical production. In: Burdon, R. H. and P. H van-Knippenbery. (eds.). Laboratory Techniques in Biochemistry and Molcular Biology. In: *Techniques in Free Radical Research.* Elsevier, Amsterdam. 22, p. p. 195-196.
- Fung R.W.M., Wang C.Y., Smith D.L., Gross K.C. and Tian M., 2004. MeSA and MeJA increase steadystate transcript levels of alternative oxidase and resistance against chilling injury in sweet peppers (*Capsicum annuum* L.). In: *Plant Sci.*, 166, p. 711-719.
- Gaffiney T., Friedrich L., Vernooij B., Negrotto D., Nye G., Uknes S., Ward E., Kessmann H. and Ryals J., 1993. Requirement of salicylic acid for the induction of systemic acquired resistance. In: *Science*, 261, p. 754-756.
- Gil M.I., Tomás-Barberán F.A., Hess-Pierce B., Holcroft D.M. and Kader A.A., 2000. Antioxidant activity of pomegranate juice and its relationship with phenolic composition and processing. In: *J. Agric. Food. Chem.*, 48, p. 4581-4589.
- González-Aguilar G.A., Fortiz J., Cruz R., Baez R. and Wang C.Y., 2000. Methyl jasmonate reduces chilling injury and maintains postharvest quality of mango fruit. In: J. Agric. Food Chem., 48, p. 515-519.
- González-Aguilar G.A., Tiznado-Hernández M.E., Zavaleta-Gatica R. and Martínez-Téllez M.A., 2004. Methyl jasmonate treatments reduce chilling injury and activate the defense response of guava fruits. In: *Biochem. Biophys. Res. Commun.*, 313, p. 694-701.
- Huang R.H., Liu J.H., Lu Y.M. and Xia R.X., 2008. Effect of salicylic acid on the antioxidant system in the pulp of Cara Cara navel orange (Citrus sinensis L. Osbeck) at different storage temperatures. In: Postharvest Biol. Technol., 47, p. 168-175.
- Kulkarni A.P., Aradhya S.M. and Divakar S., 2004. Isolation and identification of a radical scavenging antioxidant-punicalagin from pith and carpellary membrane of pomegranate fruit. In: *Food Chem.*, 87, p. 551-557.
- Lester G.E. and Grusak M.A., 1999. Postharvest application of calcium and magnesium to 'honeydew' and 'netted' muskmelons: Effects on tissue ion concentrations, quality and senescence. In: *J. Amer. Soc. Hort. Sci.*, 124, p. 545-552.
- Malamy J., Carr J.P., Klessig D.F. and Raskin I., 1990. Salicylic acid: A likely endogenous signal in the resistance response of tobacco to viral infection. In: *Science*, 250, p. 1002-1004.
- McCollum T.G. and McDonald R.E., 1991. Electrolyte leakage, respiration and ethylene production as indices of chilling injury in grapefruit. In: *HortScience*, 26, p. 1191-1192.
- Meir S., Philosoph-Hadas S., Lurie S., Droby S., Akerman M., Zauberman G., Shapiro, B., Cohen, E. and Fuchs, Y., 1996. Reduction of chilling injury in stored avocado, grapefruit and Bell pepper by methyl jasmonate. In: *Can. J. Bot.*, 74, p. 870-874.

- Meng X., Han J., Wang Q. and Tian S., 2009. Changes in physiology and quality of peach fruit treated by methyl jasmonate under low temperature stress. In: *Food Chem.*, 114, p. 1028-1035.
- Mirdehghan S.H., Rahemi M., Castillo S., Martínez-Romero D., Serrano M. and Valero D., 2007a. Prestorage application of polyamines by pressure or immersion improves shelf-life of pomegranate stored at chilling temperature by increasing endogenous polyamine levels. In: *Postharvest Biol. Technol.*, 44, p. 26-33.
- Mirdehghan S.H., Rahemi M., Martínez-Romero D., Guillén F., Valverde J.M., Zapata P.J., Serrano M. and Valero D., 2007b. Reduction of pomegranate chilling injury during storage after heat treatment: role of polyamines. In: *Postharvest Biol. Technol.*, 44, p. 19-25.
- Moline H.E. and Teasdale J., 1981. Some effects of calcium treatments on ripening rate and chilling injury of tomato fruit. In: Proc. 3rd. Tomato Quality Workshop. College Park. MD, pp. 119-131.
- Rudell D.R., Mattheis J.P. and Fellman J.K., 2002. Methyl jasmonate enhances anthocyanin accumulation and modifies production of phenolics and pigments in Fuji apples. In: *J. Amer. Soc. Hort. Sci.*, 127, p. 435-441.
- Sayyari M., Babalar M., Kalantari S., Serrano M. and Valero D., 2009. Effect of salicylic acid treatment on reducing chilling injury in stored pomegranates. In: *Postharvest Biol. Technol.*, 53, p. 152-154.
- Serrano M., Guillén F., Martínez-Romero D., Castillo S. and Valero D., 2005. Chemical constituents and antioxidant activity of sweet cherry at different ripening stages. In: J. Agric. Food Chem., 53, p. 2741-2745.
- Srivastava M.K. and Dwivedi U.N., 2000. Delayed ripening of banana fruit by salicylic acid. *Plant Sci.*, 158, p. 87-96.
- Wade N.L., 1981. Effects of storage atmosphere, temperature and calcium on low-temperature injury of peach fruit. In: Sci. Hort., 15, p. 145-154.
- Wang C.Y. and Buta G., 1994. Methyl jasmonate reduce chilling injury in *Cucurbita pepo* through its regulation of abscisic acid and polyamine levels. In: *Environ. Exp. Bot.*, 43, p. 427-432.
- Wang L., Chen S., Kong W., Li S. and Archbold D.D., 2006. Salicylic acid pretreatment alleviates chilling injury and affects the antioxidant system and heat shock proteins of peaches during cold storage. In: *Postharvest Biol. Technol.*, 41, p. 244-251.