



#### Effect of irrigation applied at different soil moisture tensions on evapotranspiration and yield of cucumbers grown under glasshouse conditions during the spring and autumn

Tüzel I.H., UI M.A., Tüzel Y.

in

Choukr-Allah R. (ed.). Protected cultivation in the Mediterranean region

Paris : CIHEAM / IAV Hassan II Cahiers Options Méditerranéennes; n. 31

**1999** pages 229-234

Article available on line / Article disponible en ligne à l'adresse :

http://om.ciheam.org/article.php?IDPDF=CI020847

To cite this article / Pour citer cet article

Tüzel I.H., Ul M.A., Tüzel Y. Effect of irrigation applied at different soil moisture tensions on evapotranspiration and yield of cucumbers grown under glasshouse conditions during the spring and autumn. In : Choukr-Allah R. (ed.). *Protected cultivation in the Mediterranean region*. Paris : CIHEAM / IAV Hassan II, 1999. p. 229-234 (Cahiers Options Méditerranéennes; n. 31)



http://www.ciheam.org/ http://om.ciheam.org/



# EFFECT OF IRRIGATION ON EVAPOTRANSPIRATION AND YIELD OF CUCUMBER GROWN UNDER GLASSHOUSE CONDITIONS

# I.H. TÜZEL<sup>1</sup>, M.A. UL<sup>1</sup>, Y. TÜZEL<sup>2</sup> <sup>1</sup> Ege Univ. Agric.Fac. Dept. of Agric. Struc. and Irrigation, 35100 Ýzmir/Turkey <sup>2</sup> Ege Univ. Agric. Fac. Dept. of Horticulture, 35100 Ýzmir/Turkey

**Abstract:** The research was carried out to determine the effect of irrigations at soil moisture tensions 0.20 (A), 0.35 (B), 0.50 (C) and 0.65 (D) (-bars) in a glasshouse during spring and autumn on cucumber yield and evapotranspiration (ET). The results showed that ET varied between 208.6 (D) and 282.7 (A) mm in the spring and 189.2 (D) and 246.4 (A) mm in autumn. The highest monthly ET was obtained at A in both seasons and respectively in June (139.1 mm) and October (95.3 mm). Correlation between ET and pan evaporation were also determined. The cucumber yields ranged between 10.67 (D) - 13.30 (A) kg/m<sup>2</sup> in the spring and 8.14 (D) - 9.23 (B) kg/m<sup>2</sup> in autumn. Hence the effect of irrigation treatments on yield was statistically significant.

# **INTRODUCTION**

Cucumber is the most common vegetable in protected cultivation in the Aegean Region (Anon., 1993). Due to the possibility of obtaining higher yields and quality through  $F_1$  seeds, and to the ease in marketing at higher prices, the crop becomes more attractive for the growers. The regional yields, on the other hand, are quite lower than expected because of insufficient physical conditions of the greenhouses and improper practices of plant protection, irrigation, heating, etc.

It is well known that controlled irrigation applied during the growing period of cucumber increases yield and fruit quality. However, the use of drip irrigation provides water economy and gives higher yields per amount of water used (Mannini, 1988; Çevik et al., 1992).

Some of the trials designed to examine the effects of different drip irrigation schemes on yield were based on tensiometer values located at various depths (Judah and Rushdi, 1985; Çevik et al., 1992), on solar radiation data (Ritter et al., 1985) or indoor and outdoor evaporation values (Eliades, 1988; Mannini, 1988; Randall and Locasio, 1988).

The present investigation was performed with the aim of determining the effect of irrigation applied at different soil moisture tensions on evapotranspiration and cucumber yield grown in short season crop production.

## MATERIALS AND METHODS

This study was conducted on cucumber (cv. Alara) in two growing seasons, spring and autumn, in 1993 in a glasshouse located at Ege University in Ýzmir, Turkey (38°28' N, 27°15' E). The climate is of the Mediterranean type, which is characterized by rainy and warm winters, and dry and hot summers.

The experimental soil was found to be sandy-loam at 60 cm in depth. There was a gravel and stony layer which restricted the root development below this level. Some properties of soil important in terms of irrigation are given in table 1.

Soil layer	Sand (%)	Silt (%)	Clay (%)	pН	Organic Matter (%)	Field Cap. (% Pw)	Per.Wilt. Point (% Pw)	Bulk Density (g/cm <sup>3</sup> )
0-30cm	71.2	24.3	4.5	6.94	7.62	34.1	20.4	1.05
30-60cm	62.9	28.3	8.8	6.73	4.65	26.9	15.2	1.32

#### Table 1 : Some properties of the soil

Cucumber seedlings were planted at 80x50 cm distances and drip irrigation system was used. Data related to the applied cultural practices is given in table 2.

#### Table 2 : Sowing, planting and harvest dates

	Seed sowing	Planting	First Harvest	Last Harvest
Spring	24.02.1993	07.04.1993	03.05.1993	08.07.1993
Autumn	16.08.1993	01.09.1993	27.09.1993	06.01.1994

The amount of water per irrigation and the interval between irrigations were controlled by tensiometers to maintain the soil water potential higher than the following four levels: 0.20 (A), 0.35 (B), 0.50 (C), 0.65 (D) (-bars). For each level, the tensiometers were placed at 15 and 45 cm depths and 15 cm away from the drippers.

Irrigations were started when the soil moisture tensions reached the corresponding level at 15 cm depth and were stopped when water reached 45 cm, checked by the change in the readings of tensiometers placed at this depth (Michelakis and Chartzoulakis, 1985).

The levels of soil moisture tensions were observed daily from the two middle blocks. All four levels were arranged in random order and replicated 4 times. During the experiment, daily evaporation values were collected from class-A pans located at indoor and outdoor of the greenhouse.

Cucumber fruits were harvested twice weekly in autumn and thrice in the spring season. Totally, 29 harvests in spring and 30 in autumn were performed.

Routine cultural practices were carried on as recommended (Sevgican, 1989). The evaluation of plant performance was made on samples of 15 plants derived from the middle portion of each plot.

## **RESULTS AND DISCUSSION**

During the growing seasons, experimental plots were irrigated at different intervals with different amounts of water. Table 3 shows the amount of irrigation water, number of irrigation and the first and last dates of irrigation.

## **CIHEAM - Options Mediterraneennes**

The amount of irrigation water and number of irrigations\_varied according to the treatments and growing periods. The length of irrigation period also changed in spring and autumn. In both periods, -0.2 bar (A) was the most frequently irrigated treatment. Consequently, the shortest irrigation interval occurred in June during the spring and was 2 days, and in autumn it was determined in October as 3 days. Intervals other than the mentioned varied greatly in both seasons. Especially in autumn, the irrigation intervals in December were found to be 2 to 3 times longer than the October values. In the spring season during which the evapotranspiration of plants was higher, the irrigation intervals in treatments A, B, C and D were 2-3 days, 3-5 days, 4-6 days and 6-8 days, respectively. The intervals were 1 to 2 days longer during the autumn.

Season		A	В	С	D
	First irrigation date	15/4/1993	18/4/1993	20/4/1993	22/4/1993
	Last irrigation date	5/7/1993	4/7/1993	4/7/1993	3/7/1993
Spring	No of irrigation	30	20	13	11
	Tot.irrig.wat.(mm)	282.7	261.1	236.2	208.6
	First irrigation date	21/9/1993	23/9/1993	25/9/1993	26/9/1993
	Last irrigation date	3/1/1994	2/1/1994	4/1/1994	3/1/1994
Autumn	No of irrigation	24	18	12	9
	Tot.irrig.wat.(mm)	246.5	225.8	214.5.	189.2

Table 3: Irrigation applications in growing seasons.

The total amounts of water applied in spring ranged between 208.6 (D) and 282.7 (A) mm whereas, 189.2 (D) and 246.5 (A) mm in autumn. Since the differences in the soil water level at planting and harvest were insignificant and runoff and the drainage loss accepted to be null, the calculation of seasonal evapotranspiration according to the treatments was done solely by the water applied. In other words, the amount of water applied in each treatment was accepted as the seasonal evapotranspiration. Monthly evapotranspiration values are given in figures 1 and 2.

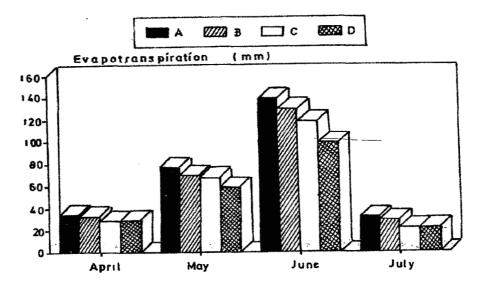
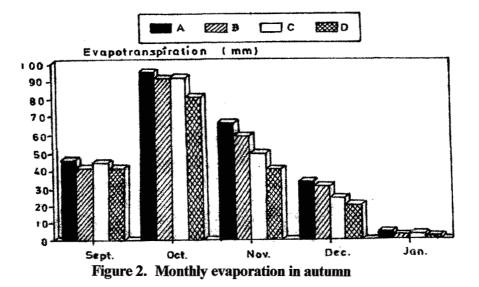
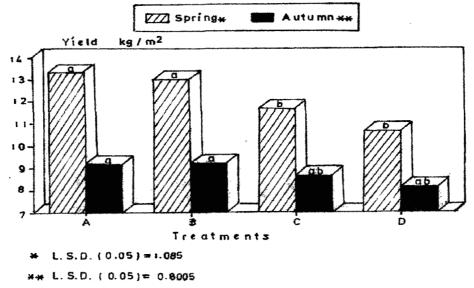


Figure 1. Monthly evaporation in spring



Yields were found to differ according to the treatments and the seasons (figure 3). This can be the result of having no additional heating except for frost protection which may consequently affect the soil and air temperature within the greenhouse (Anon., 1983; Sevgican, 1989). In both seasons the highest yields were obtained in A and B whereas the lowest in D. The statistical evaluation of the results proved that irrigation performed at different soil moisture tensions had marked effects on yield, significant at 1 % level in the spring and 5 % in autumn. Mannini (1988), Eliades (1988) and Randall & Locasio (1988) report similar yield reductions parallel to the decreasing amounts of water applied in cucumber. In the spring season, the effect of treatment A on yield was 13 and 25 % more than the treatments C and D, respectively. In autumn, the increments were 6 and 13%.





These results can be attributed namely to the effect on the fruit number (table 4).

Table 4 :	Fruit numbers	(no/m <sup>2</sup> )	) obtained	from	the	treatments.
-----------	---------------	----------------------	------------	------	-----	-------------

Season	Α	В	С	D	LSD 0.05
Spring	102.7 a	97.9 ab	89.7 bc	79.7 с	12.00
Autumn	73.4 ab	74.8 a	71.6 ab	67.2 b	6.48

In the research, fruits harvested at each harvest through the season for each treatment was analyzed, as well. The results for treatment B are given as an example in figure 4.

As could be seen from the figure, the yield showed fluctuations through the season in both trails. In spring, the highest yield was obtained in June, whereas, in October during the autumn.

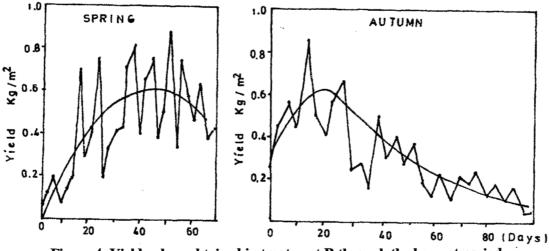


Figure 4. Yield values obtained in treatment B.through the harvest period

In the study, the relationship between evapotranspiration (ET) of treatments and evaporation (E<sub>0</sub>) measured from class-A pans located indoors and outdoor of glasshouse was investigated. Since, the treatment B ranked in the first place in terms of yield, the variation of weekly  $ET/E_0$  throughout of the growing season for treatment B is given figure 5 and 6. In the same figures, in outdoor evaporation rates are shown weekly as well. As could be seen from the figures, the changes in weekly  $ET/E_0$  values in time were different in spring and autumn seasons. The weekly ratio of  $ET/E_0$  for outdoor in spring was calculated as 0.3 at beginning of the growth period, made a peak (0.6) during 8-10<sup>th</sup> weeks and decreased to 0.4 at the harvest. The  $ET/E_0$  values were determined as 0.5, 0.9 and 0.7, respectively. During the autumn season, due to higher in and outdoor evaporation rates at the start of growth period, the  $ET/E_0$  values calculated for indoor and outdoor were lower than the values round for spring. The highest ratios were round during the period between 6 and 9th weeks. The decreases were more apparent for the indoor ratios.

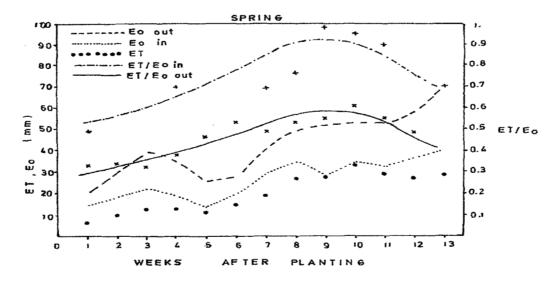


Figure 5. ET/E<sub>0</sub> ratios in treatment B in spring

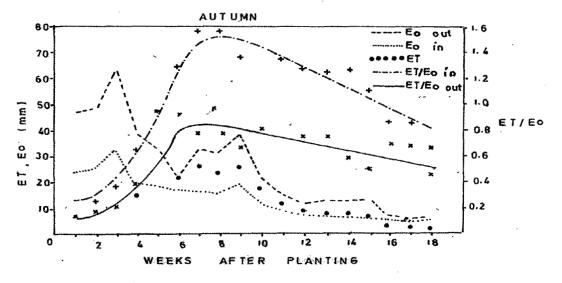


Figure 6. ET/E<sub>0</sub> ratios in treatment B in autumn

In this study, aiming to determine the effects of irrigation applied at different soil moisture tensions on evapotranspiration and cucumber yield in autumn and spring greenhouse growing, it was concluded that the treatments A and B ranked in the first place. Consequently, it was decided that the tensiometer placed at a depth of 15 cm should not exceed -0.35 bar in determining the time of irrigation. The derived weekly ET/Eo curves for both growing seasons can yield to simple irrigation schedules, as well, for cucumber growers under similar conditions.

#### REFERENCES

Anonymous, 1993. VIIth Five Years Development Plan. Report of the commission of experts working on greenhouse vegetable growing. State Planing Organization, Turkey.

**Çevik, B., Kanber, R., Köksal, H., Pakyürek, Y., 1992.** Effects of some covering materials and different soil moisture tensions on water consumption, yield and quality of cucumbers grown under greenhouse conditions. Turkish Journal of Agric. & Forestry, 16 (3): 581-591.

Eliades, G., 1988. Irrigation of greenhouse-grown cucumbers. Hort. Abst., Vol. 58 (9): 5721. Judah, O.M., Rushdi, Y., 1985. Yield response of cucumbers to various levels of applied water under plastic houses. Hort. Abst., Vol. 56 (11): 8828.

Mannini, P., 1988. Effects of different irrigation scheduling and systems on yield response of melon and cucumber. Acta Horticulturae, No.228: 155-162.

**Michelakis, N.G.,** Chartzoulakis, K.S., **1988.** Water consumptive use of greenhouse tomatoes as related to various levels of soil water potential under drip irrigation. Acta Horticulturae, No. 228: 127-136.

Randall, H.C., Locasio, S.J., 1988. Root growth and water status of trickle irrigated cucumber and tomato. J.Amer.Soc.Hort.Sci., 113 (6): 830-835.

Ritter, W.F., Williams, T.H., Scarborough, R.W., 1985. Water requirements for crops on Delmarya Peninsula. Hort. Abst., Vol. 55 (4):2254.

Sevgican, A., 1989. Protected Cultivation. Tav Pub. No. 19, Yalova, 176 p.

Cahiers Options Méditerranéennes vol.31